

Value series work light.

Delivers 3000 lumens of bright white illumination.



## **Feature**

- 3000 lumens
- EPISTAR LED
- Die cast aluminum housing & polycarbonate lens
- · Stainless steel mounting hardware
- · Constant current circuit draw



## **Benefit**

Bright white illumination.

Superior lighting technology.

Virtually unbreakable.

30° tilt range for mounting flexibility.

Light does not dim even if voltage fluctuates.







## **Specifications**

Operating Voltage: 12 - 24Vdc
Operating Current: 4.0A @ 12Vdc
2.0A @ 24Vdc

Power Consumption: 48W

Temperature Range: -40°C to +85°C

Ingress Protection: IP68

Weight: 1.9lbs (0.9kg)

Housing: Die Cast Aluminum - Black E-Coat

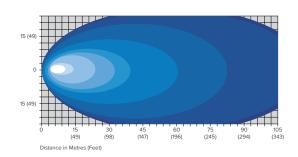
Lens: Polycarbonate
Connection: Terminal Wires

Polarity: Reverse Voltage Protected

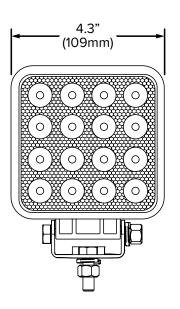
Mounting: Stainless Steel U-Bracket and Hardware

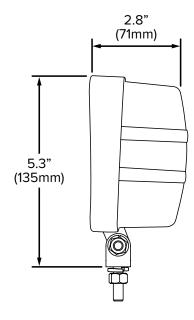
## **Beam Pattern**

Flood Pattern



Part #	Beam Pattern	Lumens	Operating Voltage
81258	Flood	3000	12 - 24Vdc







For more lighting and electronic solutions, please check out our catalogue.