XWL-812 2000 Series LED WORK LIGHT | 2000 LUMENS





Compact, heavy duty work light.

Delivers 2000 lumens of bright white illumination.



Feature

- Compact and lightweight
- · Die cast aluminum housing and polycarbonate lens
- IP68 & IP69K
- Constant current circuit draw
- 3 beam patterns
- Electronic Thermal Management System
- 50,000+ hours LED service life



Benefit

Fits anywhere.

Virtually unbreakable.

Will withstand dust, dirt, sand, and water submersion.

Light does not dim even if voltage fluctuates.

Get light where it's needed most.

Self-regulates to prevent damage due to overheating. Long lasting investment, quality product.







Always on.

105 (343)

90 (294)

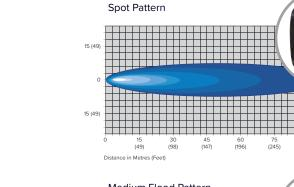
Specifications

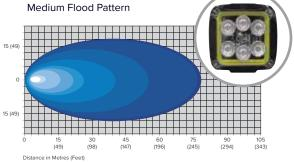
12 - 24Vdc
2.0A @ 12Vdc
1.0A @ 24Vdc
24W
-40°C to +60°C
IP68 & IP69K
1.5lbs (0.7kg)
Die Cast Aluminum - Black E-Coat
Automotive Optical Grade
Hard-Coated Polycarbonate
Tyco or Deutsch
Reverse Voltage Protected
10-500Hz @ 5Grms
U-Bracket
EMC EN 13309: 2010

Part #	Beam Pattern	Lumens	Operating Voltage		
Tyco Connector					
81635	Spot	2000	12 - 24Vdc		
81636	Medium Flood	2000	12 - 24Vdc		
81637	Hybrid	2000	12 - 24Vdc		
Deutsch Connector					
81638	Spot	2000	12 - 24Vdc		
81639	Medium Flood	2000	12 - 24Vdc		
81640	Hybrid	2000	12 - 24Vdc		

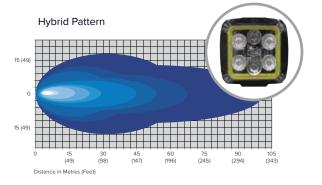
Accessories

81291HW	Hardware Package - U-Bracket & Bolt
98195	Easy Grip Handle - Black Blue Orange

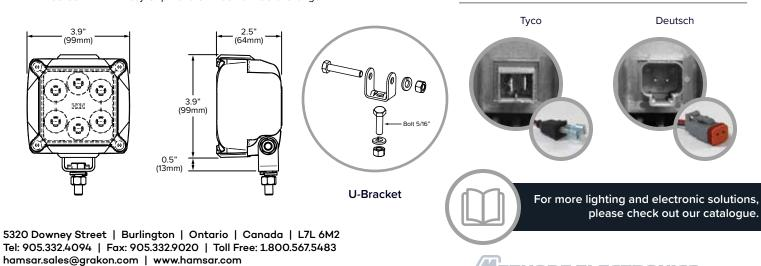




Beam Patterns



Connector Options



ISO9001:2015 | ISO14001:2015